

GMT MONTHLY MEMBERSHIP PROGRESS REPORT

Results as of: 2/28/2018

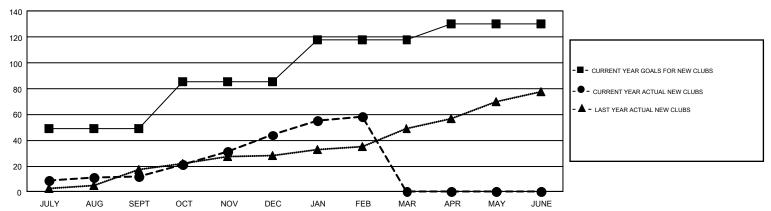
GMT Constitutional Area 6, Group E

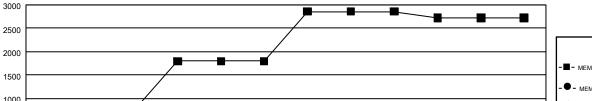
GMT: VASUDEV VALAWALKAR

REPORT DOES NOT INCLUDE CLUBS IN UNDISTRICTED AREAS.

| Clubs | | | | Members | | | |
|-----------------------|---------------|-----------|---------------|-----------------------|---------------------------|-------------------------|--|
| RESULTS FOR 2017-2018 | | | | RESULTS FOR 2017-2018 | | | |
| QUARTER | NEW CLUB GOAL | NEW CLUBS | DROPPED CLUBS | QUARTER | MEMBER GROWTH NET GOAL | MEMBER GROWTH ACTUAL | DROPPED MEMBERS ACTUAL (including transfers) |
| JULY/AUG/SEPT | 49 | 12 | 2 | JULY/AUG/SEPT | 750 | 1,346 | 1,443 |
| OCT/NOV/DEC | 36 | 32 | 32 | OCT/NOV/DEC | 1,050 | 1,577 | 1,545 |
| JAN/FEB/MAR | 33 | 14 | 6 | JAN/FEB/MAR | 1,060 | 1,184 | 367 |
| APR/MAY/JUNE | 12 | 0 | 0 | APR/MAY/JUNE | -140 | 0 | 0 |

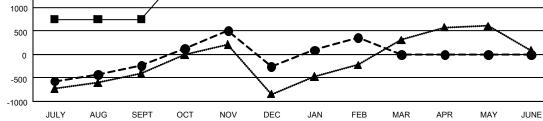
GOALS AND ACTUAL NEW CLUBS CUMULATIVE





GOALS AND ACTUAL MEMBERS CUMULATIVE





| DROPPED CLUBS: 40 | | 609 CLUBS OF 1,066 ADDED 1 OR | GENDER DISTRIBUTION | | |
|-------------------|-------|-------------------------------|---------------------------------|-----------------|--|
| | | MORE NEW MEMBERS | MALE | 24,976 (78.82%) | |
| | | | FEMALE | 6,713 (21.18%) | |
| DROPPED MEMBERS | | | | | |
| DECEASED | 99 | CLICK HERE FOR CUMULATIVE | TOTAL FAMILY UNIT MEMBERS | | |
| CLUB CANCELLED | 911 | MEMBERSHIP DATA | FAMILY MEMBERS PAYING HALF DUES | | |
| OTHER | 2,345 | | | | |
| TOTAL | 3,355 | | | | |

9,333

4,959